








### **OUR EXPERIENCE, YOUR VISION**

Backed by years of experience, Convey-Al<sup>™</sup> does more than just supply conveying equipment. Your vision is what motivates the Convey-All™ design team. Our experts provide suggestions and solutions based on your input and industry knowledge. We will work on a plan together to turn your vision into reality. Trust Convey-All™ to design the perfect storage and handling plan that is customized for you.








# **CONVEY-ALL**<sup>M</sup>



### **QUALITY AT EVERY STAGE**

Over the years, Convey-All™ has developed a full line of conveying options and has a reputation of excellence with the best fit and finish in the industry. We take the time to ensure quality parts and materials are used and we oversee each step of the manufacturing and assembly process. Convey-All™ applies industry leading best practices in manufacturing, welding and assembling.










### **ON-SITE SERVICE**

We build the handling equipment to fit your needs; then deliver it to your site so our service personnel can assemble and install it. After your site is operational, you will continue to be covered with Convey-All's superior customer service and after-sale support.



# **CONVEY-ALL**<sup>M</sup>



MED

In partnership with Meridian Manufacturing Inc, Convey-All<sup>™</sup> designers incorporate the proven reliability of Meridian bins into the design of your site. From there, the conveying equipment is added to maximize the efficiency of your seed handling facility.

### SEEDMAX SERIES

#### STANDARD FEATURES:

- Internal seed ladder
- Cone man-way
- Access ladder
- 27" vented remote lid
- Roof manhole
- Three view glasses
- Rack & pinion slide-gate with adjustable band clamp
- 36" clearance
- Welded seam construction
- Powder coat exterior
- Probe hole–for seed sampling
- 40 degree cone bottom

#### **OPTIONAL FEATURES:**

- Electric rack & pinion slide gate
- Ladder cage packages
- Skids
- Aeration
- Air gate transitions

### MULTI-PURPOSE STORAGE

Multi-purpose SmoothWall Bins are pre-welded, inspected, and treated with Meridian's premium powder coating inside and out. The special powder chemistry allows for better corrosion and abrasion resistance. Meridian offers these bins in various cone degrees and

style to accommodate a wide range of products. For those extremely corrosive products and environments, Meridian offers a variety of powder chemistry options including zinc and epoxies to ensure years of trouble free storage.



# **SMOOTHWALL BINS**

MERIDI



### **UNDERBIN CONVEYORS**



Convey-All<sup>™</sup> has been providing conveyors to the Ag industry since 1983, giving us over 35 years of experience in seed handling equipment. We take pride in building quality machinery with proven, straight-forward designs.

Our underbin conveyors are built in sections and are scalable to any site design, including easy expansion with your future growth.

### FEATURES





### STANDARD FEATURES:

- Mild steel adjustable legs
- Removable discharge hood
- Adjustable belt tension
- Electric drive (pulleys, belts, guards and mounts)
- Bed rollers spaced every 24"
- Return rollers spaced every 60"

#### **OPTIONAL FEATURES:**

- Air gates
- Weather covers
- Stainless steel components
- Receiving hoppers



## HOPPERS



Convey-All<sup>™</sup> Surge Bin and Scale Tower can be complimented with ladders, platforms and staircases. Structures and working surfaces are built to local and national building codes and regulations IBC/ASCE 7, NBC, OSHA/OH&S).

### FEATURES



- Site glasses
- Exterior ladder

### **OPTIONAL FEATURES:**

- Manual roll tarp
- Load Cells
- Weigh scale package
- Side wall extensions

Our Continuous Flow Scale Tower is NTEP approved, legal for trade in both indoor and outdoor installations. It has a 2000 bu/hr capacity, and will substantially reduce your weigh and treating time. It is designed for use with any dry, flowable product, and is ideal for seed treating lines. The Scale Tower is compatible with your seed site controls.



Convey-All<sup>™</sup> Paddle Belt Conveyors greatly increase the angle of operation, up to 40 degrees, while matching the capacity of your seed treater. The belt design is gentle on your seed.

### FEATURES

Excellent hopper clean-out access and enclosed belt return ensures long belt life. The conveyor is available in either a transport and stationary configuration.

#### STANDARD FEATURES:

- A-frame undercarriage
- Top-end electric drive
- 10" tube diameter
- 16" wide paddle belt
- Hopper access panel **OPTIONAL FEATURES:**
- Steel hopper cover
- Collapsible hopper



## **PADDLE BELT CONVEYORS**

Repairing the second second second second



Efficiency and convenience are important to Convey-All<sup>™</sup>. The engine and control station are set low and easy to reach. Our conveyors are built so they can be towed to and from work sites. The undercarriages are designed to be rugged and heavy duty, built using structural steel and fabricated for bolt-together durability.

### **BIN FILL CONVEYORS**



The 1600 Series uses a 16" belt inside a 10" tube, and is available in 35' to 100' lengths. They have a capacity of up to 6,000 bu/hr.

Self-Propelled options are available for the 70' to 90' lengths.

The 2200 Series uses a 22" belt inside a 14" tube, and is available in 35' to 120' lengths. They have a capacity of up to 12,000 bu/hr.

A swing-out conveyor is optional on both series, 85' and up.

### TRANSLOAD CONVEYORS



These conveyors are available with 16" or 22" belt widths. They are perfect for moving product from a bin, to a truck or trailer.

Being self-propelled, they are easy to drive and maneuver across your yard or in the field.

Being self-contained and fully hydraulic, means no belts, pulleys, chains or sprockets, and no expensive tractor to power it.



### CONVEYORS



Use our tenders year-round. Weigh and transport seed to your air seeder in spring. Receive grain from a combine at harvest, and haul product to market any time.

Our multi-compartment tenders are able to transport fertilizers and/or seed at the same time. The use of conveyors, ensures no seed damage or cross-contamination.

### FEATURES



Convey-All<sup>™</sup> has a tender to suit your every need. We offer a pro-box tender, as well as bulk tenders, with capacities between 115 units to 550 units. They are driven by gas engines.

Our commercial seed tenders have up to six compartments.

The truck-mounted series is designed to be mounted onto a standard 34" truck frame.\*

\*Not all models are available in all regions.

Our trailer-mounted series is powered by a diesel engine, with self-contained hydraulics. They have a load capacity of up to 1500 cubic feet.

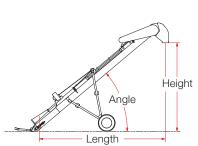


CONVEY-ALL CST 1500



### TENDERS

#### UNDERBIN SPECIFICATION



Model	Belt Speed	Capacity		
	(fpm)	(bph)		
	400	2,900		
18"	500	3,700		
	600	4,400		
	400	4,500		
24"	500	5,600		
	600	6,800		

#### PADDLE BELT SPECIFICATION

	Tuonon out	Tuenenent	30°		35°		40°		
TCP Model #	Axle Width	Transport Height	Transport Length	Discharge Height	Length	Discharge Height	Length	Discharge Height	Length
1620	6' 9"	6' 10"	24' 4"	8' 9"	18' 2"	10' 3"	17' 6"	11' 8"	16' 8"
1625	8' 5"	9' 11"	28' 9"	11' 3"	22' 6"	13' 1"	21' 7"	14' 11"	20' 6"
1630	8' 5"	11' 9"	33' 4"	13' 9"	26' 10"	16' 0"	25' 8"	18' 1"	24' 3"
1635	8' 5"	12' 8"	38' 4"	16' 3"	31' 2"	18' 10"	29' 9"	21' 4"	28' 2"
1640	8' 5"	12' 9"	43' 7"	18' 9"	35' 6"	21' 9"	33' 10"	24' 6"	32' 0"
1645	8' 5"	13' 4"	48' 7"	21' 3"	39' 10"	24' 7"	38' 10"	27' 9"	35' 9"

Lengths measured middle of hopper to middle of discharge.

Heights measured to bottom of discharge spout.

# **CONVEY-ALL**

www.convey-all.com

seed@convey-all.com | (800) 418-9461

© 2018 Convey-All Industries Inc. Registered Trademarks Used Under License. Printed in Canada (10/2018)